### Armory 101 - Basics

Presented by Yehuda ben Moshe Elmet Herald

1

### Introduction

- Armory is vast
  - Dozens of lines of division
  - Hundreds (thousands?) of charges
  - Postures of quadrupeds, birds, etc.
- We cover only a tiny fraction of this
- Many resources for learning more

2

### Resources

- SCA Heraldic Primer: http://heraldry.sca.org/armory/primer/
- A Grammar of Blazonry: http://heraldry.sca.org/armory/bruce.html
- Articles: <a href="http://heraldry.sca.org/armory\_articles.html">http://heraldry.sca.org/armory\_articles.html</a>
- Parker's Glossary: http://www.heraldsnet.org/saitou/parker/Jpglossa.htm

3

### Resources

- Arthur Charles Fox-Davies A Complete Guide To Heraldry
  - http://archive.org/details/completeguidetoh00fox drich
- John Woodward A Treatise on Heraldry, British and Foreign
- Rodney Dennys The Heraldic Imagination

### Resources

- Period rolls of arms:
  - <a href="http://www.s-gabriel.org/heraldry/">http://www.s-gabriel.org/heraldry/</a>
  - http://www.vikinganswerlady.com/Stars/Rolls\_of\_ Arms.html
  - http://www.yehudaheraldry.com/rolls

### Terminology

- Emblazon
  - The actual drawing of the device
- Blazon A verbal description of the device
  - Written in a special language derived from Norman French
  - Follows specific grammar and construction rules
  - Not important to get right on a submission
- We register the picture (emblazon), not the words (blazon)

### Terminology

• Directions are from the point of view of the person holding the shield



Sinister

Base

### Terminology

- Field base "layer" of the device
  - Lines of division

Dexter

- Charges anything placed on the field (or on top of other charges)
- Tinctures
  - Colors
  - Metals

Rules

- SENA
  - Standards for Evaluation of Names and Armory
  - Found at: <a href="http://heraldry.sca.org/laurel/sena.html">http://heraldry.sca.org/laurel/sena.html</a>
  - Current rules for all submissions
  - Broken into 4 main sections:
    - General Principles
    - Personal Names
    - Non-Personal Names
    - Armory
  - Includes 13 appendices

-		

### **Rules - Basics**

- Reproducibility (A1C)
  - Given a written blazon, two different artists should be able to draw very similar emblazons of the armory
  - Armory must be describable in standard heraldic terms

10

### **Rules - Basics**

- Recognizability (A1D)
  - Armor should lend itself to instant identification
  - Most of the period heraldic rules and styles arose out of this need
  - The viewer should be able to immediately identify the charges and arrangements

11

### **Rules - Basics**

- Submissions should be reasonably period (GP1B1)
  - Period elements
  - Period combinations of the elements
  - "Core style" defines most common elements and combinations
  - Individually attested patterns allow submissions outside core style

12

### **Rules - Basics**

- Core Style (A1A1)
  - Described in detail in A2 and A3
  - Not identical to the style of any specific place and time
  - Based on the Anglo-Norman style
  - For the most part, doesn't require documentation

13

### **Rules - Basics**

- Individually Attested Patterns (A1A2)
  - Armory that doesn't meet "Core Style" requirements
  - Registerable if adequately documented
  - Described in detail in A4

14

### **Evolution of Heraldry**

• Early devices were simple, designed for rapid identification of opponents.









Images from the Manesse Codex ca 1305

### **Evolution of Heraldry**

- As warfare and technology evolved, individual identification became less important
- "Heraldic space" was filling up
- Heraldry became a perk of the nobility
- Devices got more complex

### **Evolution of Heraldry**



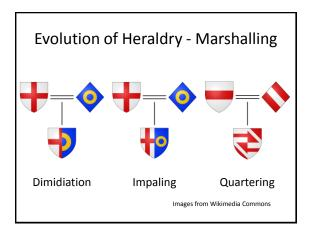





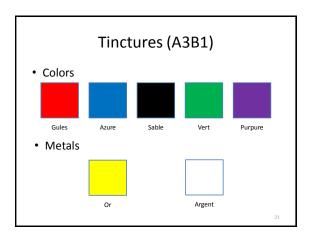
Images from the Armorial of the Order of the Golden Fleece ca 1560

### **Evolution of Heraldry - Marshalling**

- Noble families combined arms to show relationships
- Armigerous wives combined their devices with those of their husbands
- Children with two armigerous parents used devices combining those of
- Three types of marshalling dimidiation, impalement, quartering







### Tinctures (A3B1)







Ermine Neutral

Neutral



Ermine

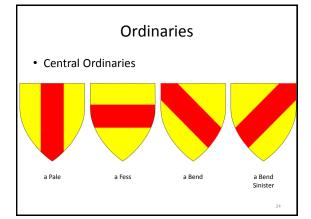


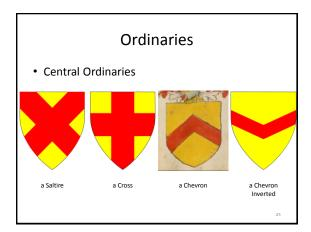
22

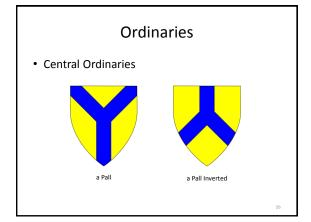
### **Ordinaries**

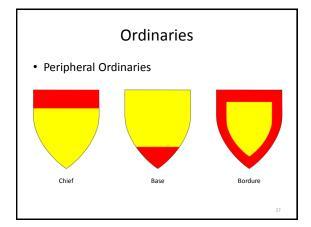
- · Ordinaries are charges
- They are usually comprised of simple geometric figures running from side to side or top to bottom of the field
- Ordinaries can be classified as central or peripheral

23









### Lines of Division

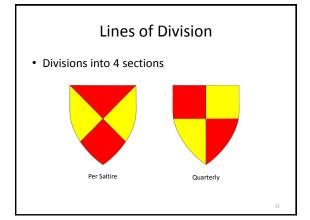
- Divides the field into 2 or more sections
- · Also known as:
  - "Lines of Partition"
  - "Field Divisions"
  - "Field Partitions"

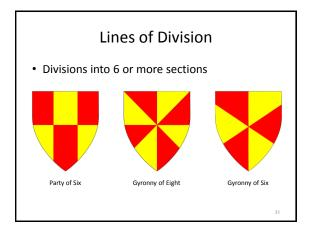
28

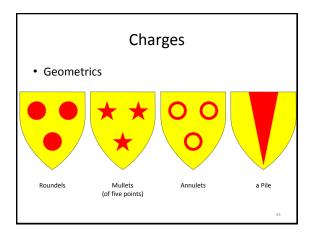
## Lines of Division • Divisions into 2 sections Per Fess Per Pale Per Bend Sinister


### Lines of Division • Divisions into 2 sections Per Chevron Inverted

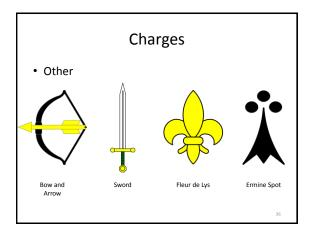
# Lines of Division • Division into 3 sections Per Pall








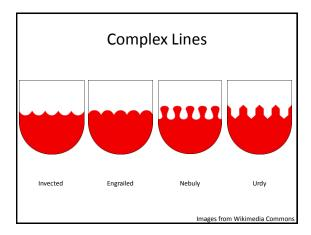




### **Complex Lines**

- Lines of division and lines forming ordinaries shown so far were simple, straight lines
- Such lines can also be complex, using various patterns.





- Blazon utilizes a specific grammar structure
- Items generally follow the pattern "number, type, posture, tincture", with tincture always the last
- "Arrangement" can come before the "number" of after "posture"
- We usually blazon from lowest to highest level, from center out, from chief to base, from dexter to sinister
  - Field is always blazoned first

### Rules of Heraldry - Blazon



- Azure, three fleurs-de-lys Or.
- Arms of France

Images from St. Machar's Cathedral, Aberdeen, ca AD 1520

### Rules of Heraldry – Blazon



- Argent three cocks gules.
- Arms of Robert Cockburn
  - Note the cant

Images from St. Machar's Cathedral, Aberdeen, ca AD 1520



• Gules, six escallops three, two, and one argent.

Images from Insignia Anglica, mid 16C

### Rules of Heraldry – Blazon



- Azure

   an open book
   within an orle
   argent.
- Arms of the King's College of Aberdeen

Images from St. Machar's Cathedral, Aberdeen, ca AD 1520

### Rules of Heraldry – Blazon



- Gules, in pale three lions passant guardant Or.
- · Arms of England

Images from St. Machar's Cathedral, Aberdeen, ca AD 1520



- Gules, in pale three lions passant guardant Or within a bordure argent.
- Thomas Holland, Earl of Kent

Images from Insignia Anglica, mid 16C

### Rules of Heraldry - Blazon



- Argent,

   a lion gules,
   a bordure

   sable
   semy of roundels
   Or.
- Count of Cornwall

Images from Insignia Anglica, mid 16C

### Rules of Heraldry – Blazon



- Or, five mullets of eight points two, one, and two gules within a bordure azure.
- Arms of the Chefe Barbedo (Portugal)



- Or semy of eagles azure, a cross gules.
- Sir (Thomas)
   Cheney, Lord
   Warden of the
   Cinque Ports

Images from Insignia Anglica, mid 16C

### Rules of Heraldry – Blazon



- Checky
  Or and azure.
- · Count of Warren

Images from Insignia Anglica, mid 16C

### Rules of Heraldry – Blazon



 Barry argent and gules.

Images from Insignia Anglica, mid 160



- Or, three chevronels Gules.
- · Count of Clare

Images from Insignia Anglica, mid 16C

### Rules of Heraldry - Blazon



 Or, a chief indented sable.

Images from Insignia Anglica, mid 16C

### Rules of Heraldry – Blazon



 Per fess gules and argent, six martlets three and three counterchanged.

Images from Insignia Anglica, mid 160



 Quarterly per fess indented azure and Or, four lions passant counterchanged.

Images from Insignia Anglica, mid 16C

### Rules of Heraldry – Blazon



- Or,

   a fret gules
   and on a canton azure
   a cross flory argent.
- For info on crosses, see: http://coblaith.net/ Heraldry/Crosses/

Images from Insignia Anglica, mid 16C

### Rules of Heraldry – Blazon



- Azure,
   on
   a bend gules
   between two
   mermaids argent,
   three fleurs-de-lys
   Or.
- Arms of the Chefe Ornelas (Portugal)



 Gules, two swords in saltire proper between four roses in cross argent.

Images from Insignia Anglica, mid 16C

### **Final Thoughts**

- Registerable vs. Authentic
  - A submission must be registerable; it need not be authentic
  - While we can encourage clients to design periodlooking armory, we cannot, and should not, force the decision
  - If a client is set on a registerable but not very authentic submission, you should process it!

### **Final Thoughts**

- · Customer Service
  - It is our job to help our clients
  - We are here to make registrations happen, not prevent them from happening
  - When consulting, help clients create registerable submissions *they* like
  - When commenting, look for reasons to allow registration, not prohibit it
  - Heralds want a reputation for being helpful, not obstructionist!

2	1	٦
Z	ι	J

### About me

- Elmet Herald I am the East Kingdom heraldic education deputy
- elmet@eastkingdom.org
- jgalak@gmail.com
- This handout can be found at:
  - http://www.yehudaheraldry.com/ekhu